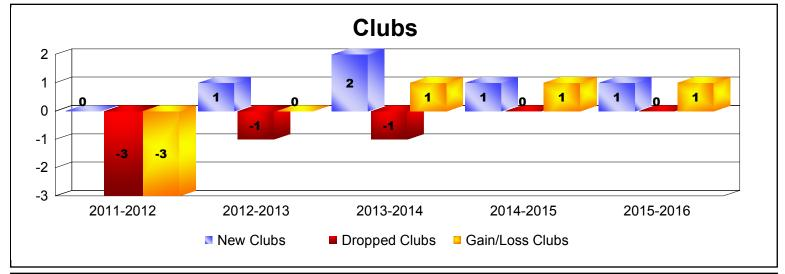
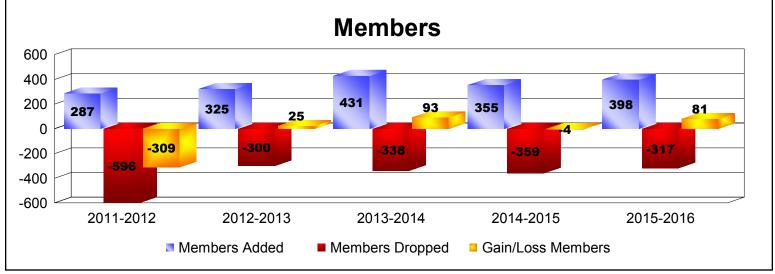
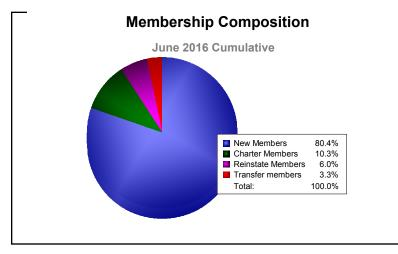
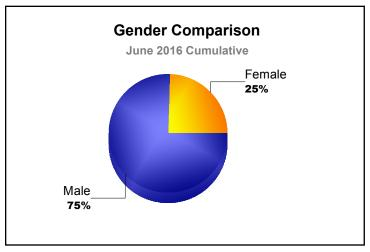
District 300D2 As of June 2016 Cumulative

| Year | New Clubs | Dropped Clubs | Gain/ Loss Clubs | New Members | Charter Members | Reinstate Members | Transfer Members | Total Member Added | Total Members Dropped | Gain/ Loss Members |
|-----------|--------------|------------------|------------------------|----------------|--------------------|----------------------|---------------------|--------------------------|-----------------------------|--------------------------|
| 2011-2012 | 0 | -3 | -3 | 240 | 0 | 21 | 26 | 287 | -596 | -309 |
| 2012-2013 | 1 | -1 | 0 | 255 | 38 | 19 | 13 | 325 | -300 | 25 |
| 2013-2014 | 2 | -1 | 1 | 307 | 64 | 35 | 25 | 431 | -338 | 93 |
| 2014-2015 | 1 | 0 | 1 | 273 | 38 | 36 | 8 | 355 | -359 | -4 |
| 2015-2016 | 1 | 0 | 1 | 320 | 41 | 24 | 13 | 398 | -317 | 81 |
| Average | 1 | -1 | 0 | 279 | 36 | 27 | 17 | 359 | -382 | -23 |









MBR0065 Page 1 of 1 9/15/2016 10:43:11AM